# Report of 2007 field season (Jan to May, 2007) at Brownsberg Nature Park, Suriname to STINASU (Foundation for Nature Conservation in Suriname) and the Research Council of Kent State University

Marilyn A. Norconk, PhD Department of Anthropology and School of Biomedical Sciences Kent State University

Introduction: Human and non-human primates represent a small proportion of the total number of seed dispersers in tropical forests, but their relatively large body size and their ability to acquire resources before they are available to other dispersers make them essential players in tropical forest ecologies (e.g., van Roosmalen, 1985; Piperno and Pearsall, 1998). Although humans practicing modern technologies exert considerable control over plant dispersion and reproduction, early humans prior to the advent of agriculture had decidedly less control over plant movement and reproduction (Zeder, 2006). Modeling the kinds of interactions that extant non-human primates have with their plant resources may provide insight into the variability with which humans approached potential food sources. From the perspective of non-human primate feeding ecology, we know a great deal about the feeding habits of most species (see chapters in Campbell et al., 2007), but there has been much less experimental work done on the relationship between primate seed handling and seed survival (Lambert, 2002; Balcomb and Chapman, 2003). The goal of this research was to study seed handling techniques of saki monkeys in Suriname and to examine their interaction with, and possible impact on, seed dispersal and seedling demography. Biogeographical evidence on the extensive overlap of sakis and some genera of the Lecythidaceae plant family suggests that the opportunities for interactions between monkeys and fruit trees has existed for millions of years (Ayres and Prance, unpubl ms; Stevenson, 2001), thus providing an important line of evidence that bridges the present to the past.

Sakis and uacaris (genera Pithecia, Chiropotes, and Cacajao) are among the oldest lineages of primates in South America (Rosenberger 2002; Fleagle and Tejedor, 2002) and today, populations of bearded sakis (Chiropotes satanas) and white-faced sakis (Pithecia pithecia) are widespread throughout the Guyana Shield. Uninterrupted by drying and forest fragmentation that characterized the Pleistocene-affected habitats of the Amazon Basin, the Guyana Shield served as the dispersal center of many Lecythidaceae species for tens of thousands of years (Mori and Prance, 1987a). Lecythidaceae tree species produce large fruit whose seeds are protected by heavy husks. Seeds are dispersed by gravity or wind through a trap door mechanism at the base of the fruit (Mori, 1987). The brazil nut species (Bertholletia excelsa) is the largest and the most heavily used species by humans (Trivedi and Watkinson, 2004), but the family is very diverse and in some plant communities of South America, like the one in Brownsberg Nature Park in Suriname, it is one of the dominant plant families. If we are to find evidence for intensive interaction between non-human primates and their food plants, sakis appear to be the place to look for it. Sakis provide an interesting twist in this story; they are primarily seed eaters or seed predators (van Roosmalen et al., 1988; Kinzey and Norconk, 1990). Thus, if sakis tend their own gardens, it is not clear how they do it.

The goal of this project was to test three hypotheses regarding the influence of saki predation on their food sources. In addition to observing dietary composition of saki diets, we documented fruit production and measured the impacts of pre- and post-dispersal seed predation on seed fate in *L. idatimon*, a common tree found in Brownsberg forests.

The **no-impact or null hypothesis** predicts that sakis have no observable impact (positive or negative) on seed survival. This would be supported if Lecythidaceae trees produce a seasonal abundance of fruit and counteract the effect of seed predation by monkeys and other seed predators (bats, birds, terrestrial mammals).

Ayres and Prance (unpubl ms) suggested that the reduction of the Lecythidaceae fruit crop by sakis at an early stage of their development may cause the plant to divert more resources to remaining fruit. The **pruning hypothesis** predicts that the Lecythidaceae trees that are used heavily by sakis produce larger-than-average seeds, and those seeds when dropped, have higher-than-average seed establishment.

The **diplorchory hypothesis** (*sensu* Vander Wall and Longland, 2004) predicts that only some seeds in multi-seeded Lecythidaceae fruit are ingested by sakis and bearded sakis during feeding, and the rest are dropped intact and available to secondary dispersers, such as scatter-hoarding rodents (e.g., agoutis). Seeds are not expected to be larger as predicted by the pruning hypothesis; rather, the joint activity of more than one seed-diserser/predator affects the spatial distribution of seeds and impacts seed establishment (e.g., Janzen-Connell model) (Janzen, 1970).

<u>Methods:</u> 2007 was the fifth year of primate research at the Brownsberg Nature Park in Suriname, South America. Studies began in 2003 (Norconk, et al., 2003) with a primate census and summer research has continued annually since then.

The 2007 research period was designed specifically to focus on the fruiting of one of the most important fruiting tree families for sakis, the Lecythidaceae. Fruiting of Lecythidaceae trees take place between January and May with flowering peaking in November and December (STINASU; unpubl.). The field season of 2007 was designed to correspond to this fruiting period. M. Norconk was assisted by two volunteer undergraduate students from the US; one from the UK and two undergraduate students from Anton de Kom University. We collected three kinds of data: feeding observations from white-faced and bearded sakis (as well as brown capuchins) by following them from sleeping tree to sleeping tree and documenting feeding behavior; phenological data from Lecythidaceae trees; and hardness data from fruits opened by sakis and capuchins (Table 1).

We collected data using two methods – fruiting abundance of Lecythidaceae trees and feeding activities of primates: 1) we collected fruiting frequency data biweekly on 13 species of Lecythidaceae trees that had been identified and labeled in five diversity (100 x 100m) plant diversity plots set up by ter Steeg et al. (unpubl) in 2003 (Fig 1); 2) we calculated fruit abundance from 14 individual *Lecythis idatimon* (Lecythidaceae) trees from early to late in their fruiting cycles; and 3) we followed two habituated groups of white-faced saki to ascertain their seasonal diet (see Table 1 for specific sampling methods).

## Results:

1. Diet of white-faced sakis was dominated by seeds (64%) during the sample period that consisted of the short dry season and beginning of the long wet season (Table 2). Mesocarp (discarding seeds and pericarp) and arils ranked second and third, respectively (Fig 2). These items were followed by young leaves, flowers, whole fruit (seed included) and termite dirt. The latter may have included dead termites, but no live insects were seen. This proportion of dietary items in the diet is similar to what was documented from Venezuela (Norconk, 1996, 2007, Homburg 1997) and higher than that calculated by Setz (1993). However, total fruit in the diet (i.e., whole fruit, mesocarp, and seeds) exceeds 80% of the diet in all reports.

2. Of the 445 feeding observations, 353 were on identified sources representing 54 species from 27 families (Table 2). Feeding preferences were calculated in two ways: proportion of total number of visits to feeding trees (Table 3) and total time spent feeding (Table 4). Despite the method of calculating feeding tree species rank, two Lecythidaceae tree species (*Gustavia augusta* and *Lecythis idatimon*) were found in the top 5 feeding species. Looking at the distribution of feeding species at the genus level, *Inga* was by far the most important genus with a minimum of 9 species (637 feeding minutes on Inga sp: 15.6%). *Inga* sp. seeds were ingested rarely; mesocarp was the primary resource provided by species of this genus.

3. We found wide variation in handling time per fruit, ranging from 0.25 fruit per minute (*Chrysobalanus icaco*) to 16 fruit/flowers per minute (*Casearia rushyane*). Sakis do not avoid fruit that require long handling times, although well protected fruit have a tendency to reduce the number of fruit that can be processed per minute ( $r_s = -.50$ , n = 12 species, ns). Average feeding bout length was positively correlated with total feeding duration/species (Fig 3) and feeding bout length accounted for about 36% of the variance. Other variables contributing to total feeding duration may include number of trees in fruit, size of fruit crop/tree, duration of fruiting cycle and, given the short term of the study, the probability of observing the entire fruiting cycle.

4. Ten Lecythidaceae tree species were monitored for fruiting and flowering during the sample period (Table 5). Most species were in the early stages of fruiting at the first sample period in mid January (14 Jan) and completed fruiting by the last sample day (28 Apr). A wide range of frequencies of Lecythidaceae trees were represented in the plots – five species were represented by fewer than 10 trees. Two plots (AKP and WK) had the highest diversity and number of trees (Table 5). Both AKP and WK plots are on slopes (c. 1 to 3 km below the plateau), compared with PP, KV, and JT that are on the plateau. ter Steeg et al. (2003) noted that these ancient plateaus tend to have thin soils compared to slopes, and deeper soils support larger trees.

5. Of the 10 species monitored for fruiting patterns, two species made up approximately <sup>3</sup>/<sub>4</sub> of the sample and had the highest phenology scores: Lecythis idatimon (n = 137 trees) and Eschweilera pedicellata (n = 152 trees) (Table 6). There are several possible reasons for low phenology scores for several of the species in this sample. First, it is not uncommon that tropical forest trees fail to produce fruit annually. If these trees reproduced on a supra-annual cycle, 2007 may have been an off year. Second, the trees that did not produce fruit are relatively rare with only one or two trees per <sup>1</sup>/<sub>4</sub> ha (in this sample). Tree rarity may result in fewer opportunities for pollination. Unfortunately, we were not present during flowering that probably occurred from October to December, 2006 for many of these species. Mori and Prance (1987b) found a peak in Lecythidaceae flower production in mid November at La Fumée Mountain, French Guiana. Third, several of the trees were included in the sample because they met the minimum cut-off of 10 cm DBH, but small trees of some species may be too young to produce fruit. It is not uncommon to find Lecythidaceae trees of species Couratari stellata, C. multiflora, and L. zabucajo among the largest trees in the forest. These giants are relatively rare however and most of the trees of these species in the plots were smaller than 30 cm DBH. Small trees may still be investing in vegetative growth and not yet mature reproductively. Of the seven Couratari spp. trees in the AKP lot, only the two largest (50 cm & 100 cm DBH) produced fruit. The other five Couratari trees ranged in size from 12 to 30 cm DBH and may be still immature trees for that species. The two species that were both abundant and big producers (L. idatimon & E. pedicellata) were clearly productive at a much smaller size (and presumably at a younger age).

However, tree size does not explain why *Gustavia hexapetala* and *Corythophora labriculata* were low producers in our sample. It is not clear why *G. hexapetala* produced so few fruit during the sample period, but we may have missed the fruiting period of both of these trees (Mori and Prance 1987b noted different flowering times for *G. hexapetala* and *G. augusta*). Several *C. labriculata* 

trees were flowering in April in the plots and non-plot trees were observed to be fruiting in late April and early May. Interestingly, a congener of *Gustavia hexapetala*, *G. augusta* ranked in the top 5 resources used by white-faced sakis and produced fruit from late January to mid April. Both species of *Gustavia* (and *Corythophora*) are small, understory trees and may be on a different fruiting cycle than most *Couratari, Eschweilera,* and *Lecythis* species that range in height from mid-canopy to emergents.

6. Finally, we monitored the entire fruiting cycle of 14 *Lecythis idatimon* trees. For most trees, fruiting peaked from early to mid March, with one tree peaking in February (Fig 7). Larger trees produced more fruit than smaller trees (Fig 8), but we found a large degree of variation in fruit production (average  $588 \pm 448$  fruit; range 86 to 1,587 fruit). Nine of the fourteen trees were clustered within a 50 m radius and 6 of the trees were isolates with no other *L. idatimon* fruiting trees within 100 m. The average DBH was not significantly different between trees in clusters or isolated trees, but isolated trees produced significantly more fruit than the trees in the cluster. Isolated trees also had longer radii (6.3 m vs. 4.7 m) suggesting intraspecific competition may explain lower fruiting abundance in trees that are clustered. Each *L. idatimon* tree in the cluster had at least one other *L. idatimon* tree within 10 meters, thus in several cases tree crowns were nearly touching. The clumping we observed for *L. idatimon* seemed to be rare for other Lecythidaceae tree species with the possible exception of *Gustavia augusta*.

## **Discussion:**

We have no evidence to support the view that white-faced sakis have either positive or detrimental effects on reproduction of Lecythidaceae trees. We monitored *Lecythis idatimon* intensively through the fruiting cycle and even though this species ranked high in the overall diet, it contributed only 6.6% of the total feeding time. This suggests that saki feeding strategies emphasize diversity of resource use; a strategy that is characteristic of many primates – maximizing nutritional intake and/or minimizing ingestion of toxins.

We cannot exclude the possibility that bearded sakis or uacaris (or other seed predators, e.g., capuchins, and macaws) may severely damage or destroy entire fruit crops of individual trees (see Peres, 1991). We witnessed the effects of bearded sakis feeding on *Couratari stellata* winged seeds during this research period. With one known *C. stellata* tree in fruit in the plot, bearded sakis may have done considerable damage to the fruit crop. However, *C. stellata* produce fruit with at least 30 winged seeds in each pyxidium. To successfully extract the seed embedded in each wing would require more precision and attention to thorough seed extraction than we have witnessed. Thus, some seeds may escape predation suggesting that the diplochory hypothesis may apply in some Lecythidaceae species.

Lecythidaceae fruit vary in several aspects: size of fruit, protection of fruit, number of seeds, method of seed dispersal, size and dispersion of trees, and age at reproductive maturity of trees (Mori, 1987). White-faced sakis and bearded sakis are likely to have different impacts on different species of Lecythidaceae. White-faced sakis form small groups, spend relatively little time feeding at any single resource (average feeding bout was 12.6 minutes), and have a very diverse diet. Seeds do represent the bulk of the diet, but these are procured from many resources each day. Thus the seed predation impact on any single tree is probably small. This is particularly the case for trees like *Lecythis idatimon* that may produce more than 1,500 fruit in a fruiting cycle.

Bearded sakis are a different story. They travel in groups as large as 40 individuals, move through the upper canopy, and probably have a bigger impact on widely dispersed, relatively rare producers like *Couratari stellata*. Given our experience with bearded sakis, they probably locate these trees readily and return to them while the fruit crop is abundant. Even though the pyxidia are drably

colored, *C. stellata* fruit are large (7 to 10 cm long) and are oriented skyward on the apex of the terminal branches to attract the attention of aerial or high-climbing arboreal mammals. Indeed, it is very difficult to monitor phenology of *C. stellata* trees unless there is a good view of the tree crown. Given the ranging patterns of bearded sakis, they may impact the reproductive potential of some Lecythidaceae species, particularly the emergent species, but they probably have little effect on understory species.

White-faced sakis and bearded sakis are likely to serve as both seed predators and seed dispersers for many Lecythidaceae species. Sakis are capable of opening well-protected fruit, but they are unlikely to thoroughly ingest and destroy the seeds of each fruit or have a heavy impact on the seed crop of any particularly individual tree. For some Lecythidaceae species that produce animal dispersed seeds (e.g., *E. pedicellata* and *L. idatimon*), sakis may destroy most seeds from fruit they open. A notable exception for white-faced sakis is the exclusive use of arils in Gustavia augusta; all seeds were dropped. Bearded sakis are unlikely to ingest G. augusta fruit given that trees are well below the canopy level of the forest, but white-faced sakis may provide an important service for the tree since seeds are indehiscent (Mori and Prance, 1987c) and sakis choose fruit with ripe arils (and probably well-developed seeds). For *Couratari stellata* many winged seeds may be dispersed intact. Thus despite being seed predators, sakis appear to lack the capacity to have widespread adverse effects on the dispersal of Lecythidaceae seeds and may have positive influences on seed dispersal by releasing seeds from well-protected pericarps. The diplorchory hypothesis (sakis working in tandem with agoutis) may have a positive effect on Lecythidaceae reproductive success for some species, but the view that sakis have affected the evolution of this large plant family seems unlikely.

### Acknowledgments

I would like to thank Marie Djosetro, Director of STINASU, for granting permission to conduct the study and the University Research Council of Kent State University for granting university release time to spend in Suriname during the spring semester, 2007. I am also very grateful to Eliza Little, Kate Talbot, and Claire Wigmore for field assistance. Reggie Slijngard, research director at STINASU, provided much appreciated logistical support in Paramaribo, and Hans ter Steeg and Olaf Bánki for provided access to the incredible resource of diversity plot data at Brownsberg. I am also grateful to Caroline Chin, head of the National Herbarium of Suriname (BBS), and Gisla Sabitrie Doerga, Iwan Molgo, and Martin Heyde for sharing their plant expertise. I also thank Iwan Molgo, Gisla Sabitrie Doerga, and Muriël Djaspan S. for their hard work and wonderful camaraderie while setting up the plots to begin the phenological sampling in January and two young students from the Environmental Science program at Anton de Kom University, Reshma Jankipersad and Gunovaino Marjanom. We had too few interactions with Mr. Frits van Troon, but I thank him for sharing his knowledge of Suriname plants and identifying long-puzzled-over mystery fruit.

References

AYRES, J. M. and PRANCE, G. T. On the Distribution of Pitheciine Monkeys and Lecythidaceae Trees in Amazonia. Unpublished manuscript.

BALCOMB, S. R., AND CHAPMAN, C. A. 2003. Bridging the gap: influence of seed deposition on seedling recruitment in a primate-tree interaction. *Ecological Monographs* 73: 625-42.

CAMPBELL, C. J., FUENTES, A., MACKINNON, K. C., PANGER, M., AND BEARDER, S. K. 2007. *Primates in Perspective.* Oxford, UK: Oxford University Press.

FLEAGLE, J. G. AND TEJEDOR, M. F. 2002. Early platyrrhines of southern South America, in *The Primate Fossil Record*. Edited by W. C. Hartwig, pp. 161-73. Cambridge, UK: Cambridge University Press.

GANZHORN, J. U. 2003. Habitat description and phenology. *Field and laboratory methods in Primatology* (eds J. M. Setchell & D. J. Curtis), pp. 40-56. Cambridge University Press, Cambridge UK.

JANZEN, D. H. 1970. Herbivores and the number of tree species in tropical forests. *The American Naturalist* 104: 501-28.

KINZEY, W. G., AND NORCONK, M. A. 1990 Hardness as a basis of fruit choice in two sympatric primates. *American Journal of Physical Anthropology* 81: 5-15.

KORINE, C., KALKO, E. K. V. & HERRE, E. A. 2000. Fruit characteristics and factors affecting fruit removal in a Panamanian community of strangler figs. *Oecologia*, **123**, 560-568.

LAMBERT, J. E. 2002. "Exploring the link between animal frugivory and plant strategies: the case of primate fruit processing and post-dispersal seed fate.," in *Seed Dispersal and Frugivory: Ecology, Evolution and Conservation*. Edited by D. J. Levey, W. R. Silva, and M. Galetti, pp. 365-79. CAB International.

MORI, S. A. 1987. "Species.," in *The Lecythidaceae of a Lowland Neotropical Forest: La Fumee Mountain, French Guiana.* Edited by S. Mori, pp. 35-43. Bronx, NY: The New York Botanical Garden.

MORI, S. A. AND PRANCE, G. T. 1987a. "Phytogeography.," in *The Lecythidaceae of a Lowland Neotropical Forest: La Fumee Mountain, French Guiana.* Edited by S. Mori, pp. 55-71. Bronx, NY: The New York Botanical Garden.

MORI, S. A. AND PRANCE, G. T. 1987b. "Phenology," in *The Lecythidaceae of a Lowland Neotropical Forest: La Fumee Mountain, French Guiana.* Edited by S. A. a. c. Mori, pp. 124-36. Bronx, NY: The New York Botanical Garden.

MORI, S. A. AND PRANCE, G. T. 1987c. "Ecology," in *The Lecythidaceae of a Lowland Neotropical Forest: La Fumee Mountain, French Guiana.* Edited by S. A. a. c. Mori, pp. 113-123. Bronx, NY: The New York Botanical Garden.

Peres, C. A. 1991. Seed predation of Cariniana micrantha (Lecythidaceae) by brown capuchin monkeys in Central Amazonia. *Biotropica*, **23**, 262-270.

PELLEGROM, M.A 2004. Gold Mining Impact Assessment: *A case study on Brownsberg Nature Park in Surinam*. Bachelor's thesis. University of Professional Education, Larenstein. Velp, The Netherlands.

PIPERNO, D. R. AND PEARSALL, D. M. 1998. *The Origins of Agriculture in the Lowland Neotropics.* San Diego, CA: Academic Press.

ROSENBERGER, A. L. 2002. "Platyrrhine paleontology and systematics: The paradigm shifts.," in *The Primate Fossil Record*. Edited by W. C. Hartwig, pp. 151-59. Cambridge, UK: Cambridge University Press.

STEVENSON, PABLO R. 2001. The relationship between fruit production and primate abundance in Neotropical communities. *Biological Journal of the Linnaean Society* 72: 161-78.

TER STEEG, H, BANKI, O.S., VAN ANDEL, T.R., BEHARI-RAMDAS, J., & RAMHARAKH, G. Plant diversity of the Brownsberg Nature Park, Suriname: Report of the Nov-Dec 2003 Expedition. 2004.

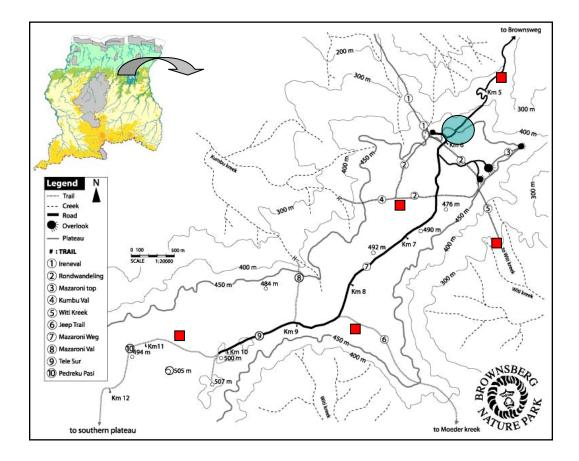
TRIVEDI, M. R., AND WATKINSON, A. R. 2004. Seed predation on brazil nuts (*Bertholletia excelsa*) by macaws (Psittacidae) in Madre de Dios, Peru. *Biotropica* 36: 118-22.

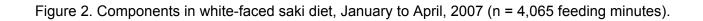
VANDER WALL, S.B., LONGLAND, W.S. 2004. Diplochory: are two seed dispersers better than one? *Trends in Ecology and Evolution* 19(3):155-161.

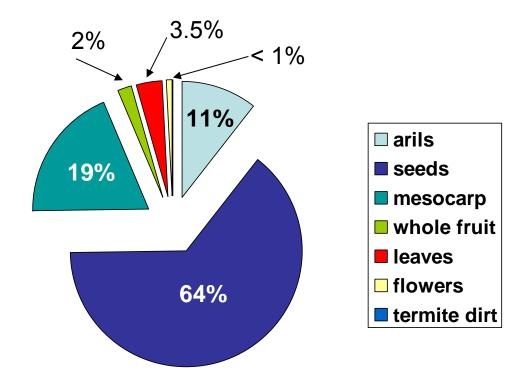
VAN ROOSMALEN, M. G. M., MITTERMEIER, R. A., AND FLEAGLE, J. G. 1988. Diet of the northern bearded saki (*Chiropotes satanas chiropotes*): a neotropical seed predator. *Am.J.Primatol.* 1: 11-35.

ZEDER, M. A. 2006. Central questions in the domestication of plants and animals. *Evolutionary Anthropology* 15: 105-17.

Figure 1. Trail and topographical map of Brownsberg Nature Park. The five diversity plots are denoted by red boxes and all 14 of the *Lecythis idatimon* trees are located within the blue circle. (Map by Evan Bailey)







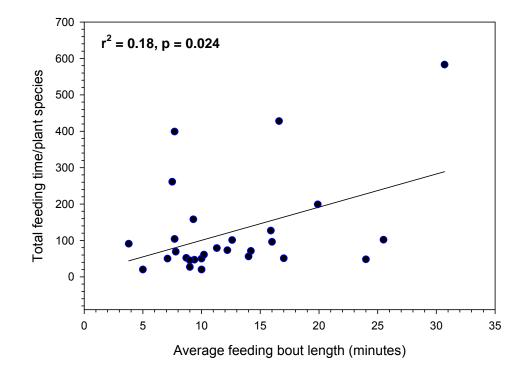


Figure 3. Relationship between feeding bout length and total feeding time per plant species.

Figure 4a. Lecythis idatimon fruit opened by sakis.



Figure 4b. *Gustavia augusta* fruit opened by sakis; arils are eaten from this plant species.



Figure 4c. *Eschweilera pedicellata* seeds and arils.



Figure 5. Average phenology scores for *Eschweilera pediculata* fruit in all 5 plots over eight sample periods. Phenology scores ranged from 0 to 4. See Table 1 for sample sizes for each plot. Fruiting patterns are shown only for mature fruit. The average phenology score took into account fruit abundance divided by total number of sample trees. By the end of the sample period, almost all trees were at the end of their fruiting period. Abbreviations for plots refer to road or trail designations (see Figure 1): WK = Witi Kreek; AKP = Agwago Kunu Pasi; KV = Kumbu Val; JT = Jeep Trail; PP = Pedreku pasi.

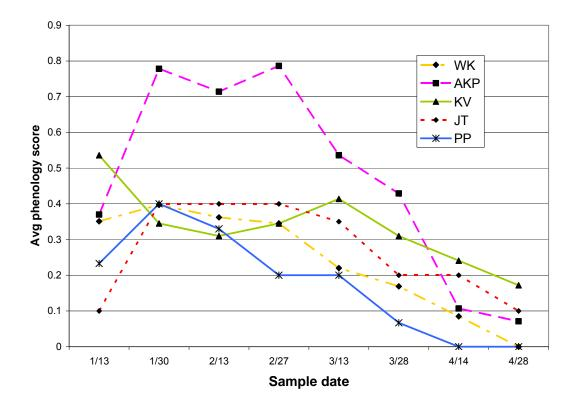
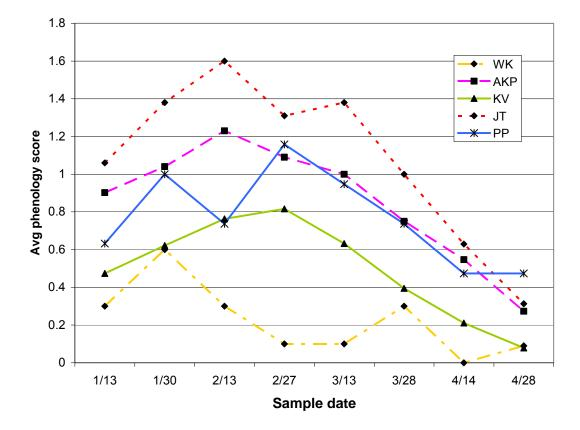


Figure 6. Average phenology scores for *Lecythis idatimon* fruit in all 5 plots over eight sample periods. Phenology scores ranged from 0 to 4. See Table 1 for sample sizes for each plot. Fruiting patterns are shown only for mature (not immature or old) fruit. The average phenology score took into account fruit abundance divided by total number of sample trees. By the end of the sample period, almost all trees had completed their fruiting cycle.



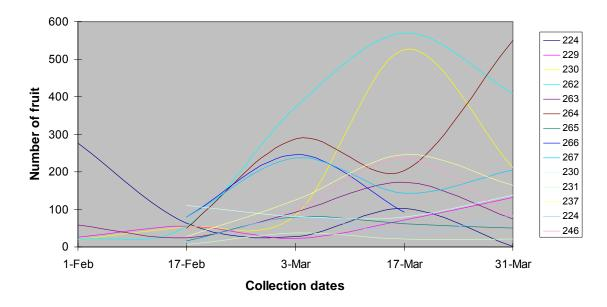


Figure 7. Fruiting cycles of 14 *Lecythis idatimon* trees and the total number of fruit produced during each sample period.

Figure 8. Although all trees were productive and at least 10 cm DBH (diameter at breast height), there was a positive relationship between fruit crop size and tree size.

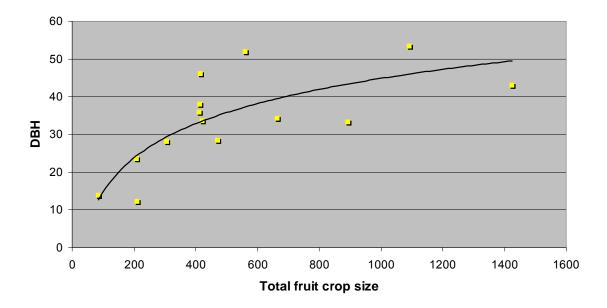


Table 1. Sampling methods for phenological and primate behavioral study.

Type of monitoring	Sampling strategy
Phenology	All Lecythidaceae trees in five plots were identified and tagged for biweekly analysis of fruiting status. The crown of each tree was scanned with binoculars and given a score using a logarithmic scale where 0 = no visible fruit, 1 = 1 - 10 fruit or flowers; 2 = 10 - 100; 3 = 100 - 1000; 4 = 1000 to 10,000; 5 10,000 fruit or flowers (Korine et al., 2000; Ganzhorn, 2003).
Collection of feeding samples	Primate groups were followed from sleeping tree to sleeping tree. Feeding data collection consists of: 1- time in (first individual into tree) and time out (last individual out of tree); 2- tree number; 3- tree species (if known) & tree tagged for later measurement; 4- estimate of fruit abundance (using the scale described in phenological sampling methods); 5- estimates of handling time and within-tree search time [using a stop watch, split times will calculate a) handling time (beginning with reaching for or removing a fruit, preparing it for ingestion, and ingesting it] and b) duration between ingestion of one fruit and reaching for the next fruit]; if multiple fruits are removed at once and ingested, the total time is divided by the number of fruit ingested and the bout is calculated as handling time; 6- collection of fruit and seeds for identification, wet weight, dimensions (length & width), puncture resistance of pericarp and crushing resistance of seeds using a Rimac® soil tester with a pin apparatus (1mm diameter) attached to the tester to measure puncture resistance; 7- voucher specimens of seeds collected, dried, and deposited at the National Herbarium of Suriname.

#### Norconk, Report to STINASU & KSU URC 16

Table 2. List of plant foods ingested by white-faced sakis from January to April, 2007, ranked by genus. Relative feeding frequency refers to the number of visits to each species; total feeding minutes was calculated as group minutes (time leaving tree – time entered tree); average feeding minutes per feeding bout; handling time = duration from reaching for a fruit, processing it and reaching for another fruit.

		Relative			Total feeding	Avg feeding	Handling
Plant species	Plant family	feeding frequency	Habit	Part eaten	minutes	min/bout	time frt/min
Abuta sp.	Menispermaceae	20	liana/shrub	seeds & mesocarp	104	7.7	1.76
Amphizoma glabra	Hippocrateaceae	6	high climbing liana	seeds & mesocarp	45	9.0	2.00
Bellucia grossulariodides	Melastomataceae	1	tree		2		
Carpotroche surinamensis	Flacourtiaceae	1	small tree	seed & aril	1		
Casearia rushyane	Flacourtiaceae	5	small tree	flowers & seeds	102	25.5	16.00
Cheiloclinium hippocrateoidea	Hippocrataceae	2		seeds & mesocarp	17		
Chrysobalanus icaco	Chrysobalanaceae	3	tree	seeds & mesocarp	56	14.0	0.25
Chrysophyllum cuneifolium	Sapotaceae	2	tree	seeds & mesocarp	39		0.87
Clusia grandiflora	Guttiferae	2	liana	seeds	36		
Clusia scrobiculata	Guttiferae	6	liana	seeds	52	8.7	
Cnestidium guianense	Connaraceae	2	high climbing liana	seeds & arils	8		4.00
Conceveiba guianensis	Euphorbiaceae	6	tree	seeds	71	14.2	2.80
Davilla rugosa	Dilleniaceae	3	high climbing liana	seeds & arils	48	24.0	
Drypetes variabilis	Euphorbiaceae	7	small tree	seeds	50	7.1	
Eschweilera pedicellata	Lecythidaceae	2	tree	seeds	33		0.66
Guarea grandifolia	Meliaceae	1	small tree	seeds	14		
Guarea kunthiana	Meliaceae	3	small tree	seeds	20	10.0	6.80
Gurania subumbellata	Curcurbitaceae	11	shrub	seeds & mesocarp	127	15.9	4.00
Gustavia augusta	Lecythidaceae	26	small tree	arils	428	16.6	0.37
Heteropsis flexuosa	Araceae	6	high climbing liana	seeds & mesocarp	61	10.2	
Hyeronima alcorneoides	Euphorbiaceae	3	tree	seeds & arils	27	9.0	
Inga acrocephala	Fabaceae	6	tree	mesocarp mesocarp & some	73	12.2	
Inga alba	Fabaceae	8	tree	seeds	79	11.3	0.86
Inga cayennensis	Fabaceae	2	tree	mesocarp	35		
Inga rubiginosa	Fabaceae	6	tree	mesocarp	20	5.0	0.55
Inga sp.	Fabaceae	31	tree	mesocarp	399	7.7	0.39
Inga sp. 2	Fabaceae	6	tree	mesocarp	96	16.0	0.92
Inga sp. 3	Fabaceae	2	tree	mesocarp	18		0.57
Inga sp. 4	Fabaceae	2	tree	mesocarp	18		
Inga splendens?	Fabaceae	2	tree	mesocarp	46		
Inga thibaudiana	Fabaceae	2	tree	mesocarp	46		0.27

					Norconk, Report to STIN	NASU & KSU U	RC 17
Iryanthera sagotiana	Myristicaceae	5	tree	arils	47	9.4	
Lacunaria crenata	Quiinaceae	1	tree	seeds	1		
Lecythis corrugata	Lecythidaceae	5	tree	seeds	50	10.0	
Lecythis idatimon	Lecythidaceae	39	tree	seeds	261	7.5	0.60
Licania densiflora	Chrysobalanaceae	2	tree	seeds	7		
Mabea piriri	Euphorbiaceae	17	small tree	seeds	158	9.3	1.25
Manilkara bidentata ssp 1 or 2	Sapotaceae	1	tree	seeds	1		
Miconia tomentosa	Melastomataceae	12	small tree	whole	69	7.8	8.60
Nectandra or Ocotea?	Lauraceae	1	small tree	seeds	1		
Passiflora glandulosa	Passifloraceae	1	liana	seeds & mesocarp	7		
Passiflora sp	Passifloraceae	1	liana	seeds & mesocarp	7		
Paullinia tricornis	Sapindaceae	2	liana	seeds	20		
Paullinia venosa	Sapindaceae	2	liana	seeds	12		
Pausandra martinii	Euphorbiaceae	31	small tree	seeds	91	3.8	1.56
Pourouma guianensis	Cecropiaceae	2	tree	mesocarp	23		
Rourea frutescens	Connaraceae	10	liana	seeds & arils	199	19.9	15.00
Saccoglottis cydonioides	Humiriaceae	1	tree	mesocarp	1		
Salacia multiflora	Celastraceae	2	liana	seeds & mesocarp	17		
Simarouba amara	Simaroubaceae	19	tree	seeds	583	30.7	6.30
Tetragastris panamensis	Burseraceae	3	tree	mesocarp	51	17.0	
Tomovita brevistaminea?	Clusiaceae	1	tree	seeds	16		
Tontelea coriacea	Hippocrataceae	6	high climbing liana	mesocarp	101	12.6	
Vochysia guianensis	Vochisiaceae	2	tree	seeds	32		

Table 3. Feeding species ranked by the number of visits to trees. These 10 plant species represented 61.5% of the total number of identified plants used for feeding during the study period (n = 351).

Rank	Plant species	Plant family	Relative feeding frequency
1	Lecythis idatimon	Lecythidaceae	39
2	Inga sp.	Fabaceae	31
3	Pausandra martinii	Euphorbiaceae	31
4	Gustavia augusta	Lecythidaceae	26
5	Abuta sp.	Menispermaceae	20
6	Simarouba amara	Simaroubaceae	19
7	Mabea piriri	Euphorbiaceae	17
8	Miconia tomentosa	Melastomataceae	12
9	Gurania subumbellata	Curcurbitaceae	11
10	Rourea frutescens	Connaraceae	10

Table 4. Feeding species ranked by total feeding minutes, representing 62.7% of the total feeding minutes (n = 3,926) on identified feeding sources.

Rank	Plant species	Plant family	Total feeding minutes
1	Simarouba amara	Simaroubaceae	583
2	Gustavia augusta	Lecythidaceae	428
3	Inga sp.	Fabaceae	399
4	Lecythis idatimon	Lecythidaceae	261
5	Rourea frutescens	Connaraceae	199
6	Mabea piriri	Euphorbiaceae	158
7	Gurania subumbellata	Curcurbitaceae	127
8	Abuta sp.	Menispermaceae	104
9	Casearia rushyane	Flacourtiaceae	102
10	Tontelea coriacea	Hippocrataceae	101

	JT		KV		PP		ΑΚΡ		WK		
Lecythidaceae species	DBH	n	DBH	n	DBH	n	DBH	n	DBH	n	
Corythophora labriculata	13.2	4	16.9	7			12.6	4	12.0	16	31
Couratari multiflora					11.5	1	26.9	3			4
Couratari stellata	32.1	7	24.0	1	20.7	1	39.8	4	37.5	19	32
Eschweilera pedicellata	26.4	20	22.8	31	20.4	15	25.1	28	22.5	<b>58</b>	152
Gustavia hexapetala	11.7	1					14.3	12	12.9	10	23
Lecythis chartaceae	19.6	4	56.0	1							5
Lecythis corrugata corrugata	16.7	1					10.9	1			2
Lecythis idatimon	24.0	18	16.5	38	20.7	19	17.8	52	16.9	10	137
Lecythis poiteaui							30.8	2	17.0	1	3
Lecythis zabucajo			23.5	4	114.0	1			32.7	2	7
Total trees		55		82		37		<b>106</b>		116	396

Table 5. Tree species, number of stems sampled in each of the 5 diversity plots, and average DBH of trees.

Table 6. Summary of phenology scores for each tree species in each plot. Scores were calculated by taking the maximum phenology score for each tree (e.g., 1, 2, 3, or 4) and multiplying by a weighting factor:  $\sum (x^*y)$ , where x = the phenology score and y = the weighting factor. The weighting factor = 1 for phenology score 1, 2 for 2, 3 for 3 and 4 for 4.

	JT	KV	PP	AKP	WK	sum of rows
Corythophora labriculata	6	4	0	5	4	19
Couratari multiflora	0	0	0	4	0	4
Couratari stellata	1	0	0	3	5	ę
Eschweilera pedicellata	12	30	11	45	51	149
Gustavia hexapetala	1	0	0	4	3	1
Lecythis chartaceae Lecythis corrugata	2	0	0	1	2	:
corrugata	0	0	0	1	0	
Lecythis idatimon	38	49	33	95	10	22
Lecythis poiteaui	0	0	0	2	0	:
Lecythis zabucajo	0	1	0	0	0	